

**Proven** | **Professional** | **Performance** Systems, Seating, Height Adjustable and much more







### Flexible solutions, elegant offices and long term value

**Systems** *IN STOCK* is a unique panel system with sleek, rectilinear design in modern colors. It is a full-featuresystem with new flush base built to stringent industry standards. Because it is IN STOCK for immediate availability, we selected neutral Metallic Silver & Gloss White finishes, complementing Drift, a versatile grey/beige fabric. Ensuring long-lasting value, components are constructed with steel and extruded aluminum, allowing re-useand recycling as needs change. Powdercoat finishes enhance durability. Limited lifetime warranty.





### **Sit-Stand Solutions**

Add an active, healthy amenity to offices with **Ascend II** height-adjustableC-leg style bases available in White & Silver to coordinate with SIS workstations. Dual-motor, 3-stage electric bases with 25"H adjustment range include 3-position programmable memory handset, anti-collision with sensitivity adjustment and programmable hi/lo settings.

# **SILVER** Adapts to various work environments



SISTYP301-S1W

67"H Panels with Overheads & LED Lighting + 53"H Panels



SISTYP302-S1W

*53"H Panels for seated privacy 53"H Glass Panels also available* 



SISTYP303-S1W

**Panel Widths:** 24", 30", 36", 42" & 48" Optional electrical **24"D WorksurfaceWidths:** 24", 30", 36", 42", 48", 60", 66" & 72"

### WHITE



SISTYP303GC-W1S

39"H Panels with clear glass



SISTYP302-WW1S

*53"H Panels for seated privacy 53"H Glass Panels also available* 





Built to standards familiar to professional installers, **Systems** *IN STOCK* ensures fast, efficient installation. Panels ship assembled, including the 53"H Glass panels, which feature tempered glass and contoured, extruded aluminum frames for elegant appearance.



SISTYP101-WW1S



## Helping fast movers move fast

To speed project completion, we simplified system selection. We offer free space planning and specifications services with 24-hourturnaround. Product ships from multiple locations, reducing travel time to your installation. Plus, all items are IN STOCK for immediate shipment.

#### **Metal Files**

Complete your office with full-featured, commercialgrade 36"W metal lateral files in matching White & Silver finish. Choose 2, 3, 4 & 5-drawer files with included counterweight and safety interlock system for safe, efficient use. Full-height drawer boxes and full-extension, steel ball-bearing drawer slides provide lifelong performance. Single-key locking with replaceable lock cores for customized solutions.



## Full-featured, commercial grade

**Systems** *IN STOCK* features a UL & CSA-approved 4-circuit/8-wire electrical system factory-built for this system. Includes 3 utility + 1 dedicated circuits and accommodates up to 40 receptacles per infeed. Large-capacity 4-3/4"x 2" raceway will accommodate today's technology. Available LED light-ing reduces energy costs while helping preserve our environment.





Development included extensive structural joint, worksurface loading and drawer/pedestal operation testing to ANSI/BIFMA standards. The entire system is UL listed. Additionally, fabric and electrical are UL Recognized components.



Panels feature strong, stress-skin core construction, resulting in lightweight durability for panels of all heights and widths. Overhead shelves and flipper door cabinets are constructed with 100% metal materials and are fully supported by panels when loaded.

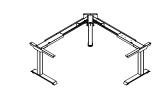


			and the second second	
	A. Panels - Fabric   67H × 24W 53H × 24W   67H × 30W 53H × 30W   67H × 36W 53H × 36W   67H × 42W 53H × 42W   67H × 48W 53H × 48W   B. Panels - Fabric + Gla   53H × 24W   53H × 24W   53H × 24W	39H x 30Wwith Black39H x 36Wwith Black39H x 42W** Raceway39H x 48Wand draw	nels available < or White raceways covers, end caps rods specified separately reredand powered nailable	
	53H×36W C. Connectors - 67, 53	& 39 Heights 2-way 3-Wa	y 4-Way	
	D. Worksurfaces     72W x 24D   72W x 30D     66W x 24D   60W x 30D     60W x 24D   48W x 30D     48W x 24D   48W x 30D     42W x 24D   36W x 36D Corner     36W x 24D   42W x 42D Corner     30W x 24D   42W x 42D Corner     30W x 24D   42W x 42D Corner	Transaction Counters 72W x 14D 60W x 14D	Transaction Counter Brackets End Bracket Middle Bracket Panel/ConnectorBracket	
F G H	E. Worksurface Support Legs			
	w/Casters w/Casters J. Task Lighting 24'W LED Task Light (connectable) 24'W Motion LED Task Light (connect ** Motion sensor for auto on/offpower L. Fabric Tackboards 11, 24", 30", 36", 42" & 48" widths	r savings FrostedGlass:24"W, 30"W	Glass 14"H 6'W, & 48'W , 36"W, 42'W& 48'W rs Type-A& (3) A/Cplugs	
K ////	L	M	- 11	

### Ascend II Sit-Stand Solutions

Pairs with Systems - no custom worksurfaces required. All-steel frames and dual electric motor bases meet UL962 and ANSI/BIFMA. 5-year warranty.





Width-adjustability: 2-Leg: 46.7" -70.4" 3-Leg: 54.5" - 70.7"

Hi/lo settings & adjustable anti-collision standard

Sound level under 45DB without load

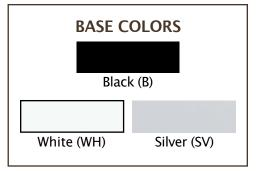
36mm/s0-100lbs. load, 32mm/s100+ load

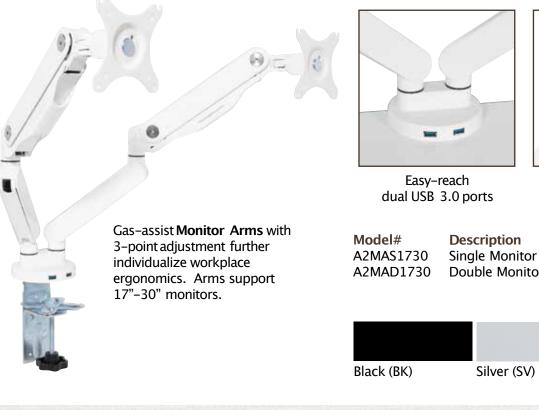
A2EB322-xx 3-Stage/2-Leg CU:3.0 WT:77

A2EB333-xx 3-Stage/3-Leg CU:3.3 WT:110

A2EB222-x 2-Stage/2-Leg CU:3.0 WT:77 \*Notavailable in Black

Base (without top)	Height Range	Load Capacity	High/Low Position
A2EB322	25.4"	220 lb.	50" / 24.7"
A2EB333	25.4"	300 lb.	50" / 24.7"
A2EB222	17"	175 <b>b</b> .	44.5" / 27.5"








Cable Management

Single Monitor Arm with Dual USB 3.0 Ports Double Monitor Arm with Dual USB 3.0 Ports

Black (BK)	Silver (SV)	White (WH)









#### CONTÁCTANOS

MXL. (686) 558 7874 TJN. (664) 689 2823 ENS. (646) 144 6382 ventas@oficemart.mx



GiceMart